

# \*Application

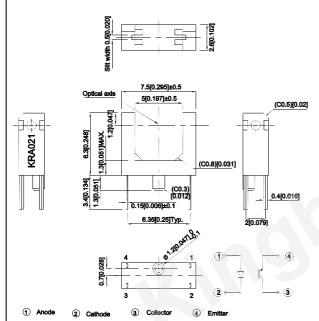
- 1. Copiers, printers and Fax Machines.
- 2.VCRs and CD players.
- 3. Various position detection sensor.

## \*Features

- 1.Compact package.
- 2. High sensing accuracy(Slit width: 0.5mm).
- 3. Printed wiring board direct mounting type(with a locating pin).
- 3.Gap between light emitter and detector:5mm.
- 4. Compliant with European RoHS directives.
- 5. Housing UL rating: 94V-0.
- 6.RoHS compliant.

## \*Dimensions

Note: All units are in millimeters unless otherwise indicated.



Unless otherwise.,the tolerances are  $\pm 0.15$ mm.

## \*Absolute Maximum Ratings (Ta=25°C)

Parameter		Symbol	Rating	Unit
Input	Forward current[1]	lF	30	mA
	Reverse voltage	VR	5	V
	Power dissipation	Pd	Pd 35	
	Peak Forward Current [2]	IFP	100	mA
Output	Collector-emitter voltage	VCEO	35	V
	Emitter-collector voltage	VECO	5	V
	Collector current	Ic	50	mA
	Collector power dissipation	Pc	75	mW
Operating temperature		Topr	-30~+85	°C
Storage temperature		Tstg	-40~+100	°C
Soldering temperature(5s) [3]		Tsol	260	°C

### Notes:

- Refer to the temperature rating chart if the ambient temperature exceeds 25°C.
- 2.Duty:1/100,Pulse Width:0.1mS.
- 3.At the location of 1.5mm from the package bottom.

## \*Electrical / Optical Characteristics at TA=25°C

Parameter		Symbol	Value			Conditions	
			Min.	Тур.	Max.	Conditions	
Input	Forward voltage	VF	-	1.15V	1.40V	IF=10mA	
	Reverse current	lR	-	-	10μΑ	VR=5V	
	Peak Wavelength	λр	-	940nm	-	-	
Output	Collector current	Ic/IF	2.5%	-	50%	IF=10mA,VcE=2V	
	Collector dark current	lo	-	-	100nA	VCE =24V, IF=0	
	Cullector-emitter saturation voltage	VCE(sat)	-	0.1V	0.4V	Ic=0.25mA, IF=20mA	
	Peak spectral sensitivity wavelength	λр	-	920nm	-	-	
Rise time		tr	-	15μsec	50μsec	Vcc=5V,	
Fall time		tf	-	15μsec	50μsec	RL=1KΩ Ic=1mA	





SPEC NO: DSAF7133 REV NO: V.9 DATE: NOV/01/2016 PAGE: 1 OF 5
APPROVED: Wynec CHECKED: Tracy Deng DRAWN: L.T.Zhang ERP: 1206000022



Fig.1 Forward Current vs. Forward Voltage

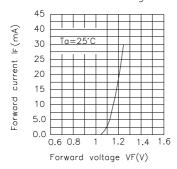


Fig.2 Collector Current vs. Forward Current

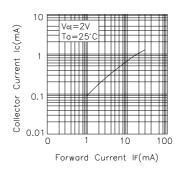


Fig.3 Collector Current vs. Ambient Temperature

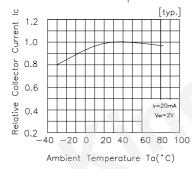


Fig.4 Collector—Emitter Saturation Voltage vs.Ambient Temperature

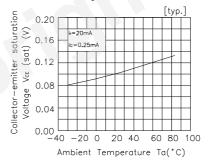


Fig.5 Forward Current vs. Collector Dissipation Temperature Rating

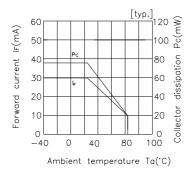



Fig.6 Forward Current vs. Collector—Emitter Voltage



SPEC NO: DSAF7133 APPROVED: Wynec REV NO: V.9 CHECKED: Tracy Deng DATE: NOV/01/2016 DRAWN: L.T.Zhang

PAGE: 2 OF 5 ERP: 1206000022



Fig. 7 Relative Collector Current vs. Shield Distance(1)

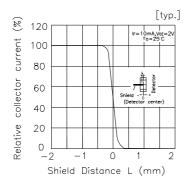


Fig.8 Relative Collector Current vs. Shield Distance(2)

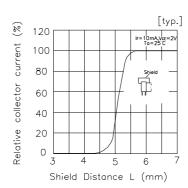
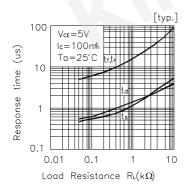
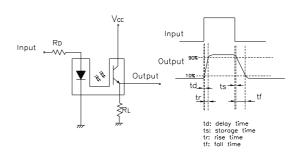


Fig.9 Response Time vs Load Resistance



Test Circuit for Response Time



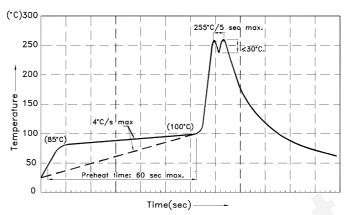
SPEC NO: DSAF7133 REV NO: V.9 DATE: NOV/01/2016 PAGE: 3 OF 5

APPROVED: Wynec CHECKED: Tracy Deng DRAWN: L.T.Zhang ERP: 1206000022



## **KRA021**

Wave Soldering Profile For Lead-free Through-hole LED.



#### Notes:

- 1.Recommend pre-heat temperature of 105°C or less (as measured with a thermocouple attached to the LED pins) prior to immersion in the solder wave with a maximum solder bath temperature of 260°C 2.Peak wave soldering temperature between 245°C ~ 255°C for 3 sec (5 sec
- max).
- 3.00 not apply stress to the epoxy resin while the temperature is above 85°C. 4.Fixtures should not incur stress on the component when mounting and
- during soldering process.

  5.SAC 305 solder alloy is recommended.
  6.No more than one wave soldering pass.

**SPEC NO: DSAF7133 REV NO: V.9 DATE: NOV/01/2016** PAGE: 4 OF 5 **APPROVED: Wynec CHECKED: Tracy Deng** DRAWN: L.T.Zhang ERP: 1206000022



Part Number: KRA021 **PACKING & LABEL SPECIFICATIONS KRA021** 50PCS / IC TUBE 20 TUBE / BAG OUTSIDE LABEL OUTSIDE LABEL **Kingbright** Kingbright / 55# BOX 16K / 56# BOX **Kingbright** P/NO: KRAxxx QC QTY: 1000 pcs S/N: PASSED/ CODE: XXX

### Terms and conditions for the usage of this document

1. The information included in this document reflects representative usage scenarios and is intended for technical reference only.

RoHS Compliant

LOT NO:

- 2. The part number, type, and specifications mentioned in this document are subject to future change and improvement without notice. Before production usage customer should refer to the latest datasheet for the updated specifications.
- 3. When using the products referenced in this document, please make sure the product is being operated within the environmental and electrical limits specified in the datasheet. If customer usage exceeds the specified limits, Kingbright will not be responsible for any subsequent issues.
- 4. The information in this document applies to typical usage in consumer electronics applications. If customer's application has special reliability requirements or have life-threatening liabilities, such as automotive or medical usage, please consult with Kingbright representative for further assistance.
- 5. The contents and information of this document may not be reproduced or re-transmitted without permission by Kingbright.
- 6. All design applications should refer to Kingbright application notes available at <a href="http://www.kingbright.com/application\_notes">http://www.kingbright.com/application\_notes</a>

SPEC NO: DSAF7133 REV NO: V.9 DATE: NOV/01/2016 PAGE: 5 OF 5

APPROVED: Wynec CHECKED: Tracy Deng DRAWN: L.T.Zhang ERP: 1206000022